



राष्ट्रीय ग्राम स्वराज अभियान योजना का संक्षिप्त परिचय।



ग्राम पंचायतों को डिजिटल रूप से सशक्त बनाना। क्षमता संवर्द्धन एवं प्रशिक्षण। पंचायतों एवं ग्राम सभा की क्षमता व प्रभावशीलता में तथा अभिवद्धि उनका जिला पंचायत रिसोर्स सेन्टर की स्थापना व निर्माण। सुदृढीकरण। पंचायत भवन निर्माण एवं कॉमन सर्विस सेंटर हेतु अतिरिक्त कक्ष का निर्माण। 🛠 राज्य सलाहकार समिति – अध्यक्षता मा० मंत्री, पंचायती राज, उ०प्र०। 🛠 राज्य संचालन समिति (एस.एस.सी.) – अध्यक्षता मुख्य सचिव, उ०प्र०। पंचायत लर्निंग सेन्टर (पी.एल.सी.)। ✤ राज्य कार्यकारी समिति (एस.ई.सी.) – अध्यक्षता अपर मुख्य सचिव, पंचायती राज विभाग। राज्य के अन्दर एवं बाहर एक्सपोजर विजिट का 🛠 राज्य अनुश्रवण समिति – अध्यक्षता निदेशक, पंचायती राज, उ०प्र०। आयोजन





वित्तीय वर्ष 2023-24 में योजना के क्रियान्वयन की प्रगति।

Summary of Financial Progress under RGSA

- Audited UC of 2022-23 submitted & Provisional UC of 2023-24 submitted on 21st Dec 2023
- Details of FY 2022-23 & 2023-24 with expenditure is mentioned below:-

(in INR Cr)

SI	SI	FY	Opening Balance	Received grant in current FY		Return amount in SNA	Total available funds for	Expenditure	Balance	
				Central Share	State Share	Total	IN SNA	expenditure		Amount
	1	2	3	4	5	6 = 4+5	7	8 = 3+6+7	9	10
	2	2022-23	51.18 (01.04.2022)	70.17	46.78	116.95	67.05	235.18	96.31	138.87
	3	2023-24	138.87 (01.04.2023)	99.00	65.99	164.99	0.79	304.66	138.92	165.74

Note : The 2nd Instalment of FY 23-24 amounting of Rs.119.39 Cr released in SNA in 15th / 27th/29th Feb 2024.





Head wise Financial Progress under RGSA

(Amount in Cr. Rs.)

S. N.	Component	Approved	Fund released			Expenditure	Unspent
		Annual Plan	Central share	State Share	TOTAL		Balance
i	Capacity Building Training & Activity	96.96	43.46	28.98	72.44	27.54	44.90
ii	Institutional Infrastructure	22.54	5.22	3.48	8.70	2.81	5.89
iii	Support for Panchayat Bhawan	207.64	110.33	73.55	183.88	88.47	95.41
iv	Project Management Unit	18.44	11.06	7.38	18.44	6.41	12.03
v	E-enablement	10.89	6.53	4.36	10.89	10.89	0.00
vi	IEC	7.13	3.53	2.36	5.89	0.32	5.57
vii	Programme Management	5.35	2.65	1.77	4.42	2.48	1.94
		368.95	182.80	121.86	304.66	138.92	165.74





		Physical & Fina	ancial Pro	gress und	der Rasl	htriya G	ram Swai	raj Abhiyar	n (RGSA) FY: 2023-24		
			Financial Progress (in Cr. Rs)				Physical Progress (Units)				
Sr.No.	Activities (As approved)	Category	Amount Sanctioned	Amount released	Fund utilized	Unspent balance	Sanctione d activities (trainees/ units)	Completed	Under progress/ Comments		
(i)	Capacity Building and Training Details	Training of ward members, WERs, Plan Preparation ToT, workshops, Thematic Training, Specialized training on Panchayat Gateway, SNA, PFMS, Gem- eGS integration and any other trainings on OSR, Digitization etc.	87.68	63.66	24.58	39.08	451017	116000	 a. Due to lack of funds, training of WER has been taken up by PRIT, so far 7351 females Pradha been trained from PRIT. Progress of 359 uploaded on TMP b. Workshop of line departments on LSDG & GPDP PDI conducted & PS training on GPDP is on-going c. Thematic Training of around 39323 updated of TMP d. Training of Pradhan & Secretaries is ongoing with the help of technical Agency Shreetron India P Ltd (IT&E Deptt, UP Nodal Organization) & will be updated soon on TMP by technical agency. 		
(ii)	Other training related activities approved	Evaluation of Training, Exposure visit (within & outside State) & Panchayat learning centres	9.28	8.78	2.96	5.82	2376	658	 a. Proposals for evaluation of training are invited & file is under process b. SSK, C3, RIRD, partner organization for handholding for GPDP c. Inside Exposure conducted from the budget of PRIT & 3 Internal exposures are planned from RGSA d. Outside exposures in the State of Kerala, Telangana, Odissa, Jammu & Kashmir, Andhra Pradesh conducted. 		





Physical & Financial Progress under Rashtriya Gram Swaraj Abhiyan (RGSA) | FY: 2023-24

			Financial Progress (in Cr. Rs)				Physical Progress (Units)			
Sr.N	o Activities (As approved)	Category	Amount Sanctioned	Amount released	Fund utilized	Unspent balance	Sanctioned activities	Completed	Under progress/ Comments	
(iii)	Panchayat Infrastructure	PB construction & repair & CSC Co location	207.64	183.88	88.47	95.41	4652	3307 (units)	 a. Out of 4037 CSCs, 1207 units are 100% physically & financially completed & another 1511 CSCs are on advanced stage of completion (i.e., 2718) but expenditure is pending to be completed. b. Remaining 1319 units proposals has been received & fund processed 	
(iv)	Institutional Infrastructure SPRC, DPRC & BPRC, HR (Hiring of Resource) support for SPRC, DPRC & BPRC (Recurring Cost)	SPRC, DPRC & BPRC	21.70	8.50	2.63	5.87	26	26 (1 SPRC, 25 DPRC, 1 RPRC & 210 BPRC)	 a. State Panchayati Raj Institute of Training is in Place and working as a SPRC in the scheme. b. All DPRCs/RPRC are functional c. Guideline for implementation of BPRC is under process at State Govt. level 	
(v)	e-enablement	Computer and accessories (new & carry over), Translation of application in local language	10.89	10.89	10.89	0	3145	3145	Laptop Distribution completed.	
(vi)	Project Management Unit	SPMU, DPMU, BPMU & Operator / MIS Specialist / Data Engineer / Data Analyst	18.44	18.44	6.41	12.03	286	1 SPMU, 75 DPMU & 210 BPMU	 a. 4 Resources positioned for SPMU b. 130 Resources positioned in DPMU c. Recruitment of 210 resources under process in BPMU 	





Physical & Financial Progress under Rashtriya Gram Swaraj Abhiyan (RGSA) | FY: 2023-24

			Financial Pro	ogress (in Cr. Rs)		Physical Progress (Units)			
Sr.No.	Activities (As approved)	Category	Amount Sanctioned	Amount released	Fund utilized	Unspent balance	Sanctioned activities	Completed	Under progress/ Comments
(vii)	Information Education Communication (IEC) activities	IEC	7.13	5.89	0.32	5.57	Brochure, documentary other IEC material	5 Documentary- 2 on Good Governance] 2 Healthy Village & 01 on E- Governance and brochure on LSDG prepared	Airing of GS meeting & GPDP through Suchna Vibhag on going.
(viii)	Program Management Unit (PMU)	PM (Admin Support)	5.35	4.42	2.48	1.94	-	-	Office Support (vehicle & other resources)
	TOTAL			304.66	138.92	165.74	116658 participants trained		





वित्तीय वर्ष 2024–25 हेतु प्रेषित् वार्षिक कार्ययोजना

बजट प्रविधान 2024—25 : 373.03 करोड़

SI.	Components	No. of Unit	Amount (In Lac Rs)
1	Capacity Building Training & Activity	545287	10272.92
2	Total of Institutional Infrastructure	1753	3880.46
3	Total of Support for Panchayat Bhawan	4156	18792.38
4	Total of PMU	1806	4856.62
5	Total of Innovative Activity	2413	1426.00
6	IEC (Information, Education & Communication) (@2% of approved plan size)		784.57
7	Programme Management (PM) (@1.5% of approved plan size)		588.43
8	Total	40601.37	

Best Practices/ pictorial overview



Common Service Centres (CSC) Implémentation Progress

CONTRACTOR OF CONTRACTOR

- ✓ Establishment of CSC in 57,702 Gram Sachivalaya : GO dated 2nd August & 3rd Oct ,2022
- ✓ Separate Bank A/c for OSR collection through service delivery and other own resource of GPs
- ✓ Effective Panchayat Charter Implementation in Gram Panchayat.
- ✓ 243+ Services being delivered through the e-District Portal of GoUP & CRS Portal of GoI
- $\checkmark\,$ All GPs using UPI-QR code $\,$ for digital transactions $\,$

District Office Pilibhit

Total number of GPs	57702
Total number of PS	54740
No of Functional CSCs	49467
Number of Services	13.10 Lakh
Total Services Charges	Rs 3.93 Cr
Total OSR Generated	Rs 1.31 Cr
Total Incentives to PS	Rs 0.66 Cr



GP: Ajeetpur, Fatehpur



Page 11

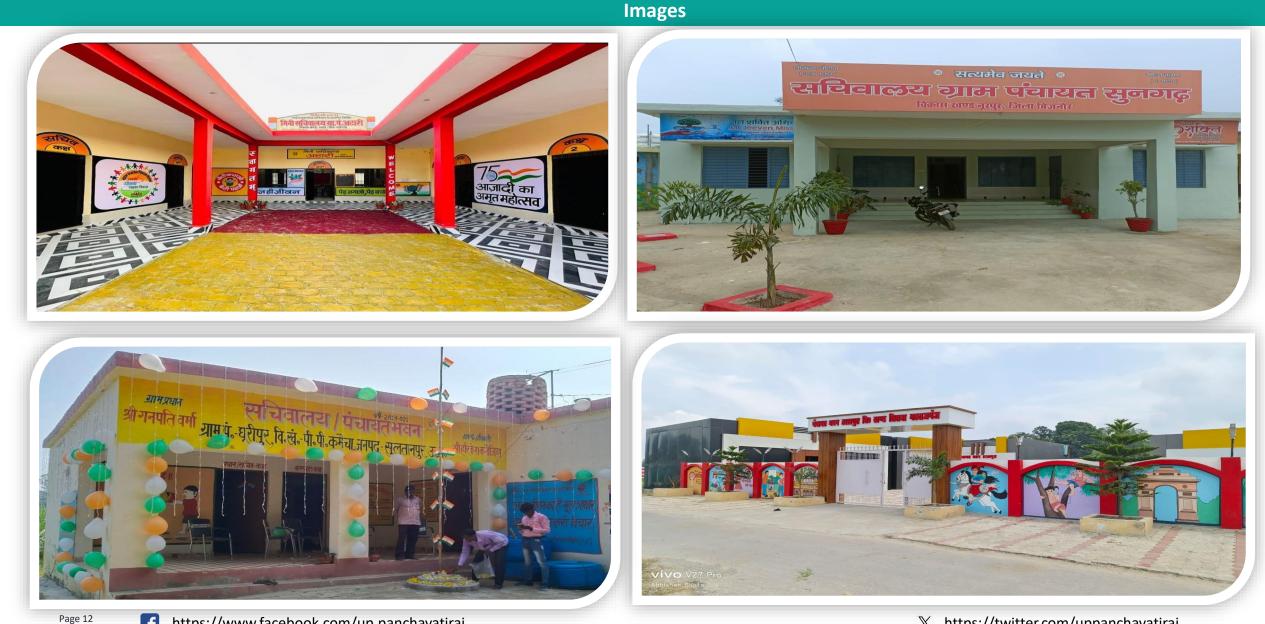
Common Service Center(CSC)_Best Practices





Panchayat Bhawan under RGSA





Panchayati Raj Uttar Pradesh

X https://twitter.com/uppanchayatiraj



Page 13

Training Activities & DPRC Operationalization







Panchayati Raj Uttar Pradesh



PLC & DPRC Operationalization





Panchayati Raj Uttar Pradesh

X https://twitter.com/uppanchayatiraj



Other activities - Exposure Visit/PLC















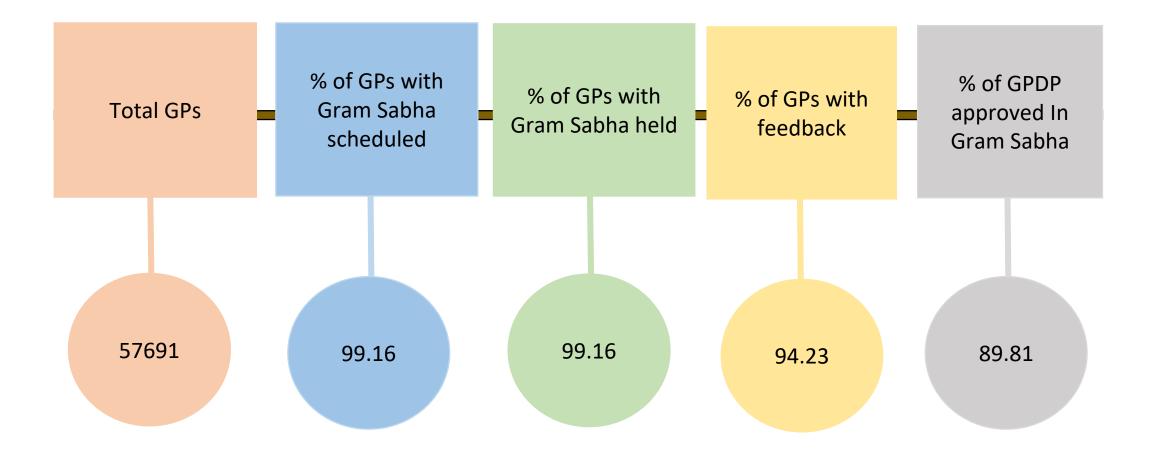




Progress of Action Points	Progress Status
PDI GO at Chief Secretary level	Yes
The orientation of state level workshop and line departments	Yes
The identification of nodal officers by the line departments	Yes
Confirmation of availability of 508 indicators by the line departments	Yes
Mapping of 384 indicators at state level	Yes
Total No. of Data Points applicable in the State (including optional data points)	487
Issuing of instructions for field level officers by the departments	Yes
Data collection and validation at various stages at GP level	Ongoing
Gram Panchayat Started data entry	35893
Gram Panchayat freezing data for verification	1227
Data freezing by the blocks and districts after validation	Under Progress

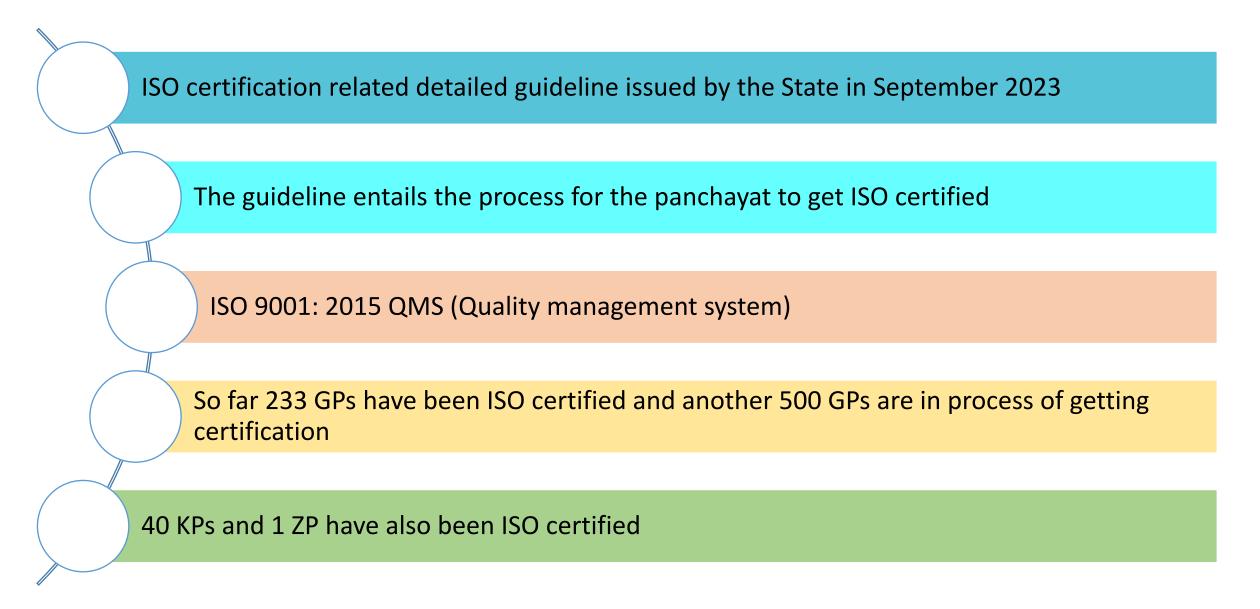












X https://twitter.com/uppanchayatiraj



Page 19

ISO Certification – Certificates Snapshots





https://www.facebook.com/up.panchayatiraj

Panchayati Raj Uttar Pradesh

🕅 https://twitter.com/uppanchayatiraj





Total GPS	No. of Primary User Create	No. of Secondary User Create	No of GP start Procurement through GeM Portal		
57691	2580	2414	35		



Home



आजादी का अमत महोत्सह

Login

G2

à.

How to Register

सूक्ष्म , लघु और मध्यम उद्यम मंत्रालय MINISTRY OF MICRO, SMALL & MEDIUM ENTERPRISES

About Scheme -

PM Vishwakarma

Scheme Benefits

Traditionally, crores of Vishwakarmas' who create something or the other by working hard with their hands, tools and equipment are the builders of this country. We have a huge list of countrys people list the blacksmiths, goldsmiths, potters, carpenters, sculptors, artisans, masons etc. The country has brought various incentive schemes for the first time to support the hard work of all these Vishwakarmas. Provisions have been made for training, technology, credit and market support for such people. PM Vishwakarma Kaushal Samman i.e., PM Vishwakarma will bring a sea change in the lives of crores of Vishwakarmas."

Knowledge Centre

Total GPs	Onboarded Count	Application Received	Some of Stage 1 Recommended	Stage 2 Recommended	Stage 3 Approved
I	I	I	I	I. I.	I.
	:		:		
I	I	I	I	1	I
	i				
			1	1	
57702	46063	864523	262800	48239	19605

FAQ

What's New

Contact Us

Thank You